Clinician Perspectives on the Acceptability of Pediatric Autism Therapies A Mixed-Methods Study

Isabelle Caven, Melanie Penner

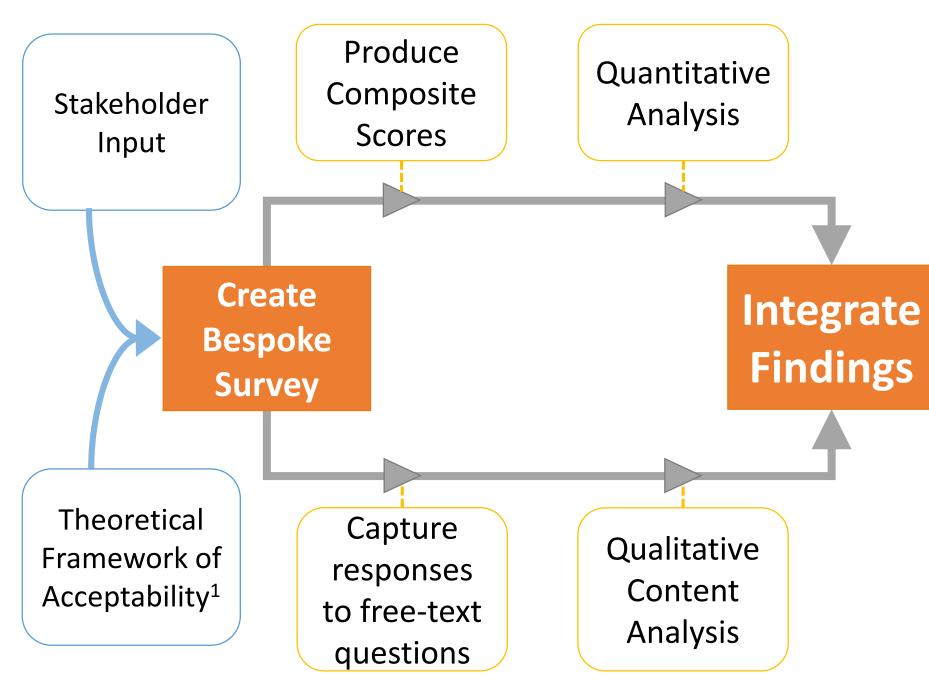
BACKGROUND

- Autistic children may engage with different therapies, such as:
 - •Occupational Therapy (OT)
 - •Speech-language Pathology (SLP) services
 - •Applied Behavior Analysis (ABA)-based therapies •Physiotherapy (PT)
- There are varying levels of evidence supporting these therapies and some autistic self-advocates are critical of certain approaches
- There is limited information on how clinicians perceive these therapies

OBJECTIVES

- ① 1) To explore how perceived acceptability of pediatric autism therapies varies amongst clinicians
- ② 2) To explore what demographic factors are associated with higher perceived acceptability

METHODS



Sekhon, M., Cartwright, M., & Francis, J. J. (2017). Acceptability of healthcare interventions: an overview of reviews and development of a theoretical framework. *BMC Health Services Research, 17*(1), 88-88. doi:10.1186/s12913-017-2031-8

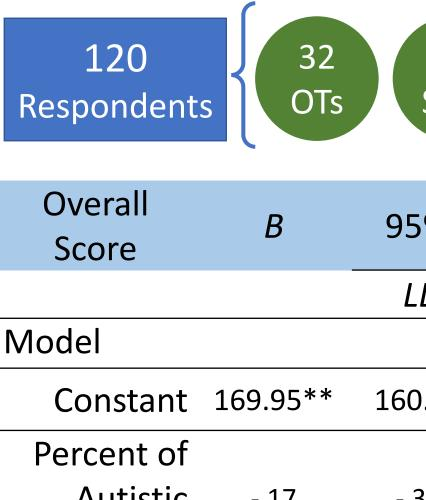
Clinicians held varied perspectives on OT, ABA, SLP services and PT; however, there were criticisms of the ethics and evidence supporting some services.

Holland Bloorview **Kids Rehabilitation Hospital**

Blcorview **RESEARCH INSTITUTE**

Institute of Medical Science **UNIVERSITY OF TORONTO**

RESULTS



	_(_						
120 Respondents	s 32 OTs	26 SLPs	24 5 MC		12 BTs	2 Oth	
Overall Score	В	95% CI for <i>B</i>		SE B	β	<i>R</i> ²	ΔR^2
		LL	UL				
Model						0.101	<mark>0.08*</mark>
Constant	169.95**	160.98	179.01	4.65			
Percent of Autistic	17	30	04	.07	-2.63*		
Clients							
Delivery of							
ABA, SLP	8.38	1.28	15.49	3.58	.233*		
services,			13.43				
OT, PT							

p* < 0.05, *p* < 0.001

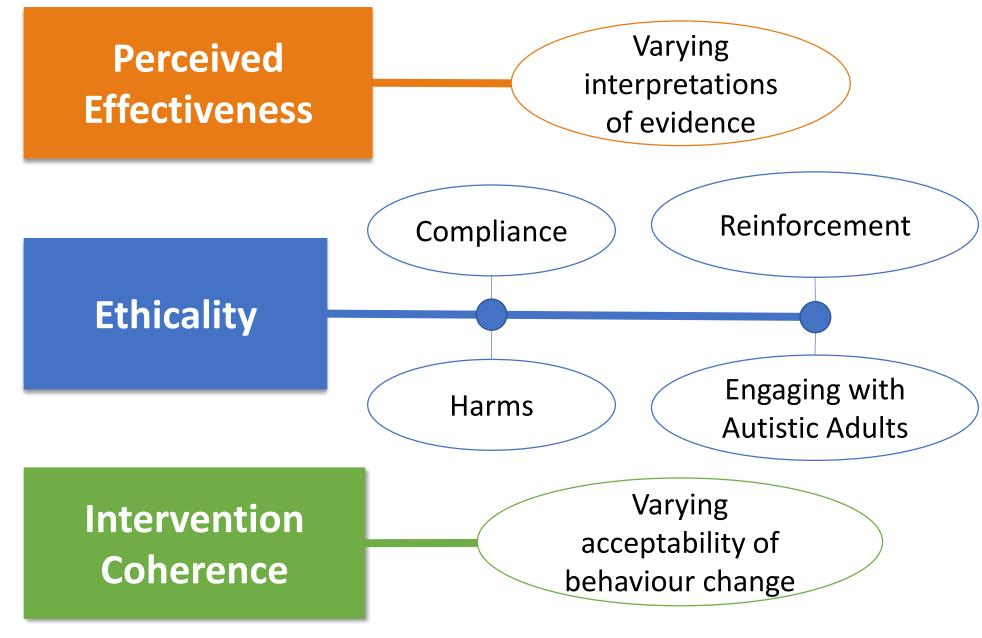


Figure 1. Results of Qualitative Content Analysis by Constructs of the Theoretical Framework of Acceptability¹

CONCLUSIONS

- ABA-based approaches

This work was supported by the Kimel Family Graduate Student Scholarship in Paediatric Disability Research and the Hilda and William Courtney Clayton Paediatric Research Fund

Table 1. Multiple Linear Regression for the Overall Composite Score (n = 98) Note. B = unstandardized regression coefficient; CI = confidence interval; LL = lower limit; UL = upper limit; SE B = standard error of the coefficient; β = standardized coefficient, R^2 = coefficient of determination; ΔR^2 = adjusted R^2 .

Criticisms of the ethicality and effectiveness of services were identified, often relating to the ethics of Delivering one of these therapies and working with a higher percent of autistic clients may impact

clinicians' perspectives on the acceptability